College Blvd. & Interstate 35, Lenexa, Kansas

For Lease



Space For Lease - Flex Warehouse Space with Offices

- Excellent freeway access and visibility
- High parking ratios
- Attractively landscaped business park setting
- Uses for office-warehouse/flex/showroom
- Interchange improvements at I-35 and 119th Street will be made to help ease congestion. The overpass will become a diverging diamond, allowing for traffic flow and safety enhancements.

For more information:

Michael R. Block, CPM 816.932.5549 mblock@blockllc.com

Christian Wead 816.412.8472 cwead@blockllc.com

The information contained in this marketing flyer is presented as general information only. Block Real Estate Services, LLC. makes no representation as to its accuracy. This information is not intended as legal, financial or real estate advice and must not be relied upon as such. You should make your own inquiries, obtain independent inspections, and seek professional advice tailored to your specific circumstances before making any legal, financial or real estate decisions.



College Blvd. & Interstate 35, Lenexa, Kansas



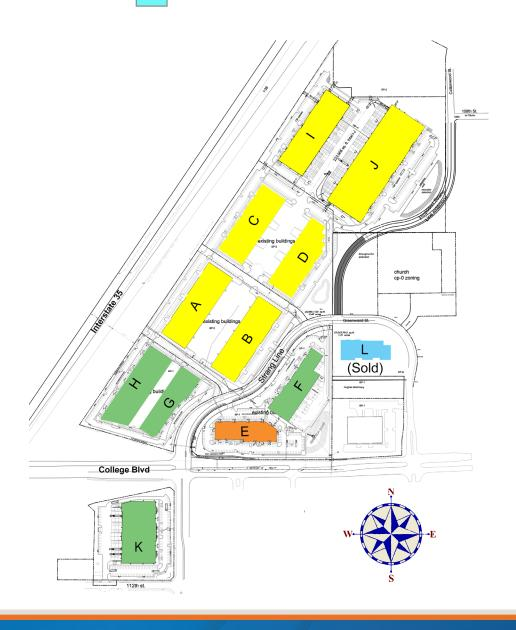
Park Site Plan



Smaller bay light industrial and office/warehouse/flex

One story office with direct entry to each suite

New construction planned self-storage space



Bldg. A	-	77,035	SF
Bldg. B	-	77,035	SF
Bldg. C	-	70,589	SF
Bldg. D	-	65,900	SF
Bldg. E	-	35,454	SF
Bldg. F	-	49,662	SF
Bldg. G	-	33,218	SF
Bldg. H	-	45,047	SF
Bldg. I	-	77,038	SF
Bldg. J	-	147,246	SF
Bldg. K	-	66,916	SF
Bldg. L	-	SOLD	SF

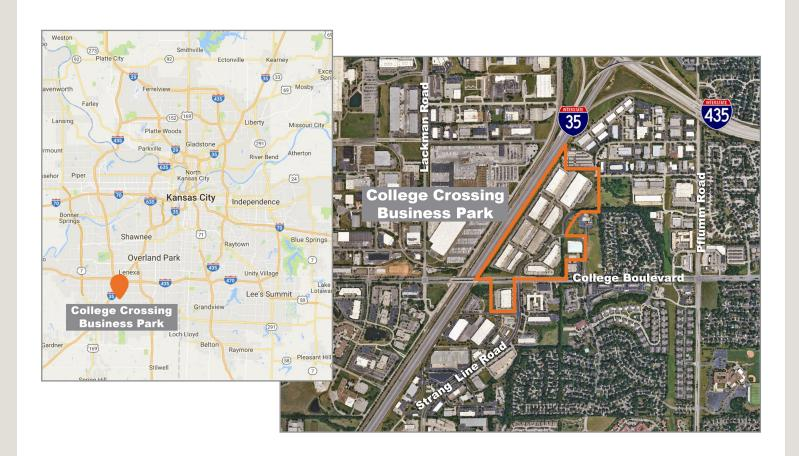
Total - 745,140 SF

College Blvd. & Interstate 35, Lenexa, Kansas



Business Park Features

- Consolidated Communications, Spectrum Cable (Road Runner), Comcast Cable & AT&T offer every voice, internet, data service possible including T1, T3, DSL and equivalent services. American Fiber Systems (AFS) also have supplied fiber cables to 1&1 Internet for their large computer data center.
- Buildings A/B/C/D/I/J/L are BP-2 zoning, Planned Manufacturing. Permits predominately light industrial uses include wholesaling, manufacturing and warehouse operations in addition to research and office uses.
- Buildings E/F/G/H/K are BP-1 zoning, Planned Business Park. Permits predominately office or re search type facilities with lower intensity or smaller scale manufacturing, warehousing and wholesaling.
- Landscaped grounds with underground lawn irrigation system
- Excellent freeway access to I-35, I-435 and Highway K-10
- Close proximity to major services and retail amenities at 119th Street and I-35 Retail Corridor
- Security Patrol





College Blvd. & Interstate 35, Lenexa, Kansas

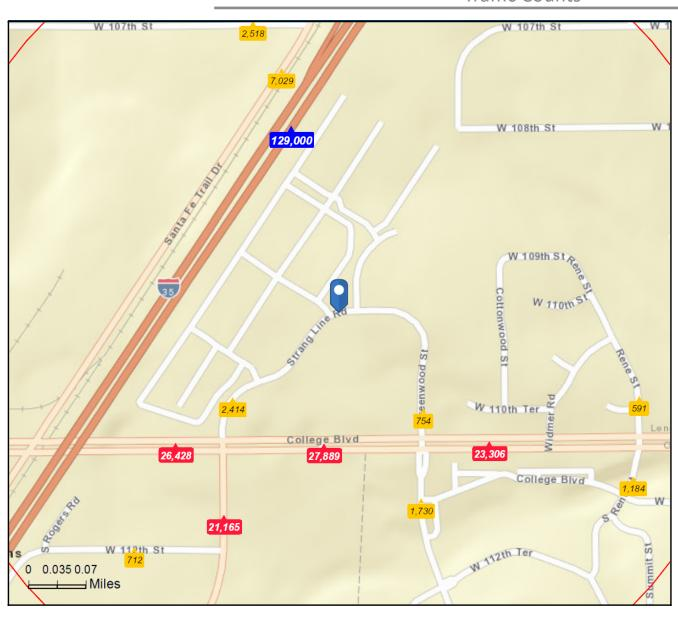
For Lease

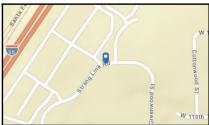






Traffic Counts





Source: ©2019 Kalibrate Technologies (Q4 2018).

Average Daily Traffic Volume

▲Up to 6,000 vehicles per day

▲6,001 - 15,000

▲ 15,001 - 30,000

▲ 30,001 - 50,000

▲50,001 - 100,000

▲More than 100,000 per day





College Blvd. & Interstate 35, Lenexa, Kansas



Building A - Office/Flex

Address Range: 11036-11068 Strang Line Road

Column Spacing: 40' x 40'

Ceiling Height: 24' - 27'

Floor Thickness: 6" reinforced of 4,000 psi

Sprinkler Type: E.S.F.R. (Early Suppression Fast Response)

HVAC: Ceiling hung forced air natural gas fired unit heaters in warehouse and combination roof

top HVAC units for all offices. Warehouse heated to 49 degrees at 0 outside.

Lighting Type: 400 Watt Hi-Bay Metal Halide/LED

Electric Service: 400 amps, 3 Phase, 480 Volt (Typical)

Loading: 9' x 10' Dock Doors - Manually Operated

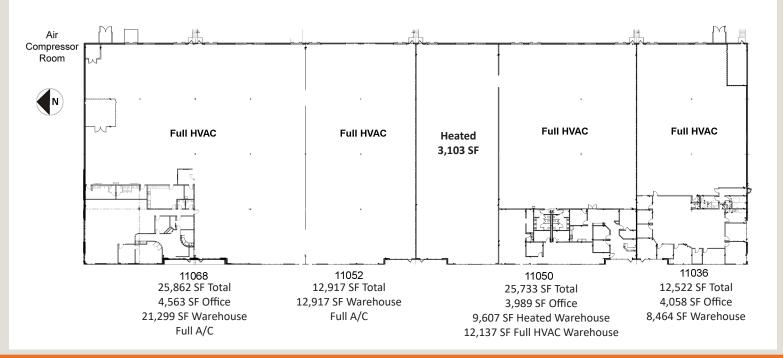
Parking: 245 cars or 3:1,000. Outside lighting for parking areas

CAM: \$1.41 PSF

 Net Charges:
 INS:
 \$0.29 PSF

 (2025 Estimates)
 TAX:
 \$3.61 PSF

Total: \$5.31 PSF





College Blvd. & Interstate 35, Lenexa, Kansas



Building B - Office/Flex

11006-11030 Strang Line Road Address Range:

Column Spacing: 40' x 40'

Ceiling Height: 24' - 27'

Floor Thickness: 6" reinforced of 4,000 psi

Sprinkler Type: E.S.F.R. (Early Suppression Fast Response)

Ceiling hung forced air natural gas fired unit heaters in warehouse and combination roof HVAC:

top HVAC units for all offices. Warehouse heated to 49 degrees at 0 outside.

Lighting Type: 400 Watt Hi-Bay Metal Halide/LED

Electric Service: 400 amps, 3 Phase, 480 Volt (Typical)

Loading: 9' x 10' Dock Doors - Manually Operated

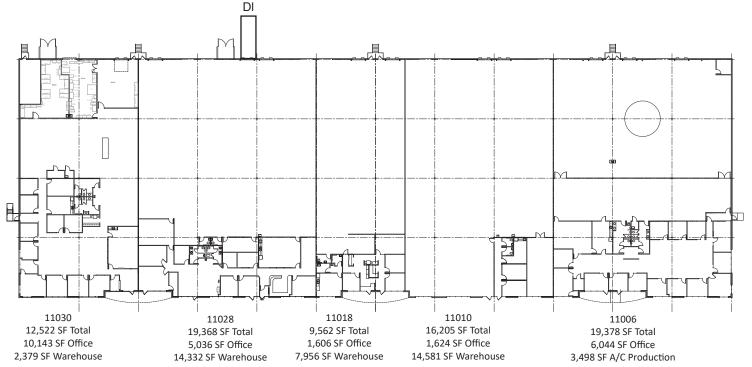
Parking: 245 cars or 3:1,000. Outside lighting for parking areas

> CAM: \$1.41 PSF

INS: \$0.29 PSF Net Charges: (2025 Estimates)

TAX: \$3.61 PSF

Total: \$5.31 PSF





College Blvd. & Interstate 35, Lenexa, Kansas



Building C - Office/Flex

Address Range: 10932-10950 Strang Line Road

Column Spacing: 40' x 40'

Ceiling Height: 24' - 27'

Floor Thickness: 6" reinforced of 4,000 psi

Sprinkler Type: E.S.F.R. (Early Suppression Fast Response)

HVAC: Ceiling hung forced air natural gas fired unit heaters in warehouse and combination roof

top HVAC units for all offices. Warehouse heated to 49 degrees at 0 outside.

Lighting Type: 400 Watt Hi-Bay Metal Halide/LED

Electric Service: 400 amps, 3 Phase, 480 Volt (Typical)

Loading: 9' x 10' Dock Doors - Manually Operated and 1 12' x 14' drive-in door

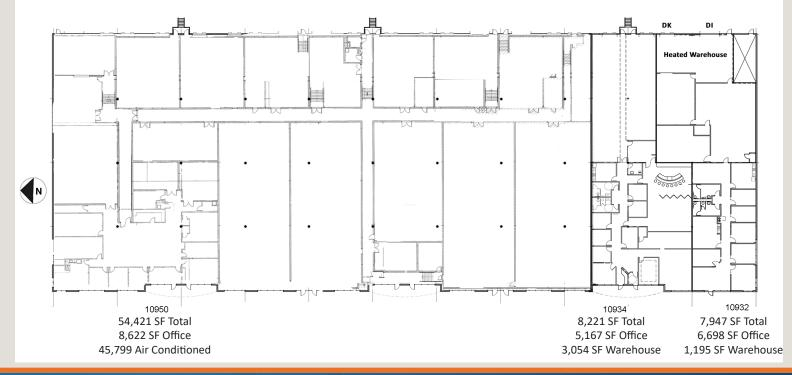
Parking: 245 cars or 3:1,000. Outside lighting for parking areas

CAM: \$1.05 PSF

 Net Charges:
 INS:
 \$0.30 PSF

 (2025 Estimates)
 TAX:
 \$2.85 PSF

Total: \$4.20 PSF





College Blvd. & Interstate 35, Lenexa, Kansas



Building D - Office/Flex

Address Range: 10902-10918 Strang Line Road

Column Spacing: 40' x 40'

24' - 27' Ceiling Height:

Floor Thickness: 6" reinforced of 4,000 psi

Sprinkler Type: E.S.F.R. (Early Suppression Fast Response)

Ceiling hung forced air natural gas fired unit heaters in warehouse and combination roof **HVAC:**

top HVAC units for all offices. Warehouse heated to 49 degrees at 0 outside. Space 10922

is heated warehouse, the remainder is A/C.

Lighting Type: 400 Watt Hi-Bay Metal Halide/LED

Electric Service: 400 amps of 440/277/3-phase with two step-down transformers

9' x 10' Dock Doors - Manually Operated and 1 12' x 14' drive-in door Loading:

Parking: 245 cars or 3:1,000. Outside lighting for parking areas

Photos Link: Interior photos of suite #10916: https://photos.app.goo.gl/hCVqF1Lypkv8FV2r6

Unit #10916

2018 Annual Expense:

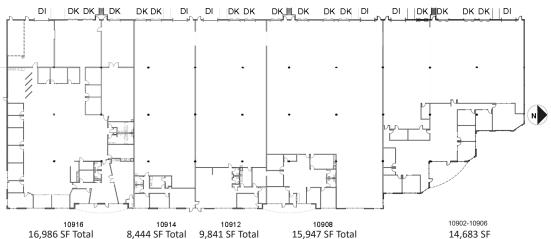
Utility Costs: \$0.37 PSF Gas:

> Electricity: \$1.95 PSF

CAM: \$1.05 PSF

INS: \$0.30 PSF Net Charges: (2025 Estimates) TAX: \$2.85 PSF

> Total: \$4.20 PSF



14,637 SF Office 1.199 SF A/C Production

1,150 SF Whse. - Heated

8,444 SF Total

9,841 SF Total 1,249 SF Office 2,129 SF Office 7,195 SF Whse. 7,643 SF Whse.

15,947 SF Total 2,569 SF Office 13.378 SF Whse.

14,683 SF 4,495 SF Office 10,188 SF Whse.

Electrical Info

10902 - 277/480v 600amp

A = 283vA-B = 490vB = 283vA-C = 491vC = 283vB-C = 492v

10908 - 277/480v 200amp

A = 282v A-B = 488vB = 282vA-C = 488vC = 283vB-C = 489v

10912 - 277/480v 200amp

A = 282vA - R = 489vB = 283vA-C = 489vC = 282vB-C = 489v



College Blvd. & Interstate 35, Lenexa, Kansas



Building E - Office/Showroom

Address Range: 11031-11085 Strang Line Road

Building Size: 35,454 <u>+</u> SF

Building Description: Single story office/professional/medical/retail showroom building

CAM: \$5.12 PSF

Net Charges: INS: \$0.42 PSF

(2025 Estimates) TAX: \$3.12 PSF *Note Operating expenses are included in the full

Total: \$8.66 PSF service rental rate with a base year for increase

Parking: 6 cars per 1,000

Sprinker System: Full Sprinklered with Hazard System

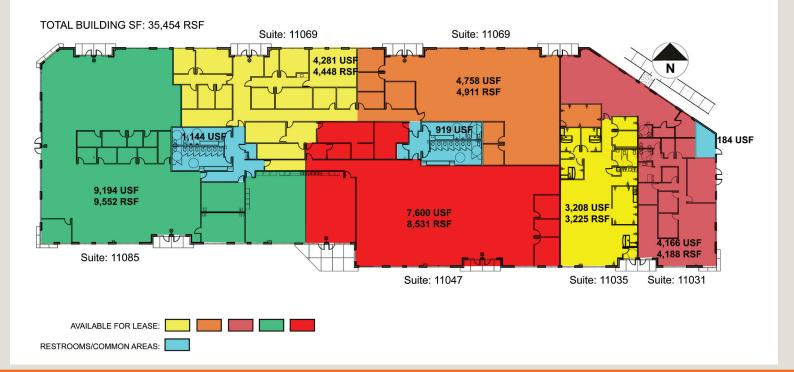
HVAC: System is RTU's, screened per ordinance by 6' high parapet

Roof: TPO

Zoning: BP-1

Usages: Call center, sit down restaurant, fitness, day care, coffee shop, copy and mail center,

professional/medical offices, and retail showroom





College Blvd. & Interstate 35, Lenexa, Kansas



Building F - Office/Warehouse/Flex/Showroom

Address Range: 11001-11019 Strang Line Road

Column Spacing: 40' x 40'

Ceiling Height: 22' Clear Height

Floor Thickness: 6" reinforced concrete

Sprinkler Type: Class I

HVAC: Warehouse typically Forced Air Gas overhead heaters designed at 50°F

at 0° degrees outside.

Lighting Type: 400 Watt Hi-Bay Metal Halide

Electric Service: 400 amps, 3 Phase, 480 Volt (Typical)

Loading: 2 - 9' x 10' Dock Doors; 2 - 12' x 14' Drive-In doors

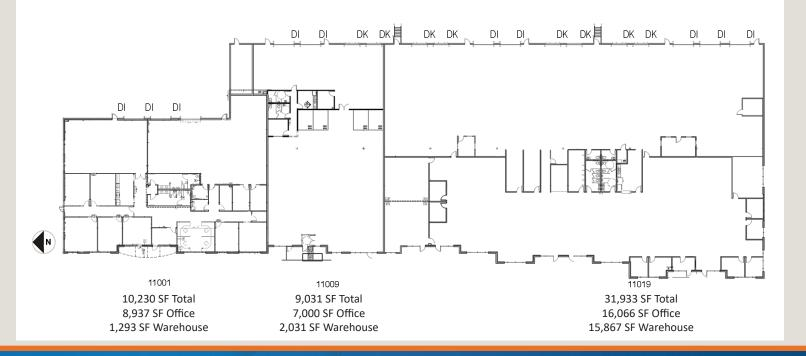
Parking: 111 parking spaces

CAM: \$2.04 PSF

 Net Charges:
 INS:
 \$0.31 PSF

 (2025 Estimates)
 TAX:
 \$4.10 PSF

Total: \$6.45 PSF





College Blvd. & Interstate 35, Lenexa, Kansas



Building G - Office/Warehouse/Flex/Showroom

Address Range: 11066-11084 Strang Line Road

Building Size: 33,218 SF

Column Spacing: Varies

Ceiling Height: 18' Clear Height

Floor Thickness: 6" Reinforced concrete

Sprinkler Type: Class I

HVAC: Ceiling hung forced air natural gas fired unit heaters in warehouse and combination roof

top HVAC units for all offices. Warehouse heated to 49 degrees at 0 outside.

Lighting Type: 400 Watt metal halide high bay fixtures

Electric Service: 400 amps, 3 Phase, 480 Volt (Typical)

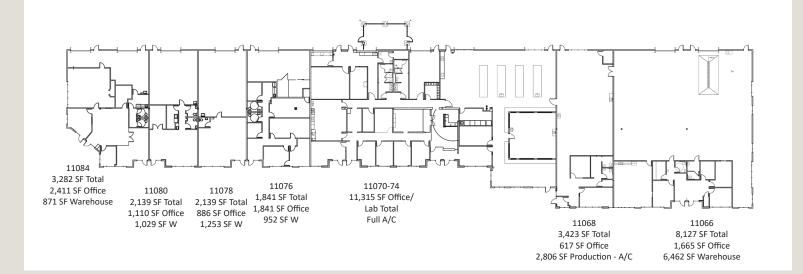
Loading: 12' x 14' Drive-In doors/dock-high loading available via hydraulic lifts

Parking: 98 parking spaces

CAM: \$2.28 PSF

Net Charges: INS: \$0.30 PSF (2025 Estimates) TAX: \$3.43 PSF

Total: \$6.01 PSF





College Blvd. & Interstate 35, Lenexa, Kansas



Building H - Office/Warehouse/Flex/Showroom

11080-11088 Strang Line Road Address Range:

Building Size: 45,047 SF

40 or 50' N/S x2) 48' bays deep E/W Column/Bay Spacing:

4) 50' bays, 2) 40' bays, 4) 50' bays with building dimensions of 480' long by 96' deep

Ceiling Height: 18' Clear Height

Floor Thickness: 6" reinforced concrete

Sprinkler Type: Class I

Ceiling hung forced air natural gas fired unit heaters in warehouse and combination roof **HVAC:**

top HVAC units for all offices. Warehouse heated to 49 degrees at 0 outside.

Lighting Type: 400 Watt metal halide high bay fixtures

Electric Service: 2000 Amp main panel with 120/208V, 3-Ph, 4-wire

Loading: 1- 12' x 14' drive-in door; dock-high loading available

128 plus 22 future at rear loading areas, for a total of 150. 6 are ADA and perhaps more Parking:

future parking based on future dock door usage at south end

11080 Ste A, 11080 Ste B, 11082 Ste A, 11082 Ste B, 11084 Ste A, 11084 Ste B, 11086 Ste A, Address Range:

11086 Ste B, 11088 Ste A, 11088 Ste B, 11090 Mech/Fire room at NEC

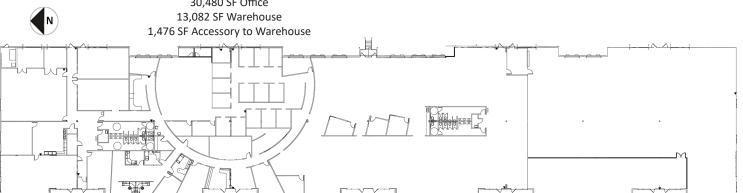
CAM: \$2.28 PSF

INS: \$0.30 PSF Net Charges: (2025 Estimates) TAX: \$3.43 PSF

> Total: \$6.01 PSF

11086 45,047 SF Total

30,480 SF Office





College Blvd. & Interstate 35, Lenexa, Kansas



Building H - Continued

The previous Tenant incurred the following during its occupancy. These are averages for their costs on a per square foot basis for the entire Building H that they occupied as a single tenant.

Custodial/Janitorial: \$0.41

HVAC/PM Contract*: \$0.08

Electricity – Meter 1**: \$0.51

Building Operating Costs: Electricity – Meter 2**: \$0.71

Gas: \$0.38
TOTAL: \$2.09

*(11 combination rooftop units serve the building, tonnage/BTU and condition reports available)

**Portion of the square footage of the building – Meter #2 is likely the north end and Meter #1 likely the south end



College Blvd. & Interstate 35, Lenexa, Kansas



Building I - Office-Warehouse/Flex/Showroom

Address Range: 10850-10886 Strang Line Road

Building Size: 77,038 Square Feet

Column Spacing: 40' x 40'

Ceiling Height: 24' Clear Height

Floor Thickness: 6" Reinforced concrete

Sprinkler Type: E.S.F.R. (Early Suppression Fast Response)

HVAC: Warehouse typically Forced Air Gas overhead heaters designed at 50°F inside at 0°F outside

Lighting Type: T-5/LED

Electric Service: 1600 AMP, 277/408 service planned to building

Loading: 17 - 9' x 10' Dock Doors 6 - 12' x 14' Drive-In Doors

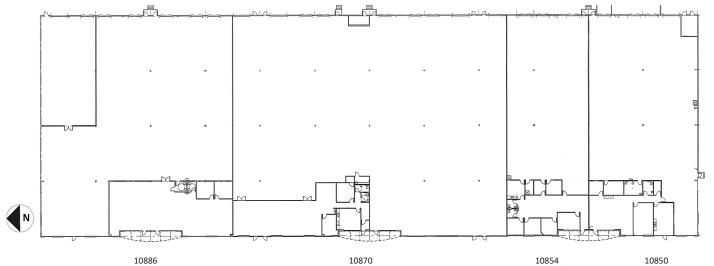
Parking: 2.5 cars per 1,000 SF

CAM: \$1.14 PSF

*RE Taxes 55% Abatement thru 2025

Net Charges:RE Taxes:\$1.78 PSF*(2025 Estimates)Insurance:\$0.30 PSF

Total: \$3.22 PSF



10886 22,581 SF Total 3,495 SF Office 3,200 SF Production 15.886 SF Warehouse

32,084 SF Total 3,050 SF Office Fully Air-Conditioned and has 2 Big Ass Fans 29,034 SF Warehouse 9,621 SF Total 1,648 SF Office 6,760 SF Production 1,214 SF Warehouse 10850 12,752 SF Total 2,222 SF Office 7,030 SF Production 3,500 SF Warehouse



College Blvd. & Interstate 35, Lenexa, Kansas



Building J - Office-Warehouse/Flex/Showroom

Address Range: 10800-10836 Strang Line Road

Column Spacing: 55' x 52'

Ceiling Height: 30' Clear Height

Floor Thickness: 6" Reinforced concrete

Sprinkler Type: E.S.F.R. (Early Suppression Fast Response)

HVAC: Warehouse Forced Air Gas overhead heaters designed at 50°F inside at 0°F outside

Lighting Type: T-5/LED

Initial design was with 2,400 amps of 480 volt 3-phase 4 wire service. The house panel is designed for 200 amps of 480 volt power to operate exterior lights, fire pump & house panel, lawn

sprinkler, etc.

Suite 10800 - 200 amps, 480 volt panel

Electrical Service: Suite 10804 - 400 amps, 480 volt panel

Suite 10828-36 – complete separate service of 1,000 amps, 480 volt panel

Suite 10816 - 400 amps, 480 volt panel Available – 1,200 amps, 480 volt panel

750 Kva Transformer On Site

Loading: 32 - 9' x 10' Docks (can add ramps for drive-in access)

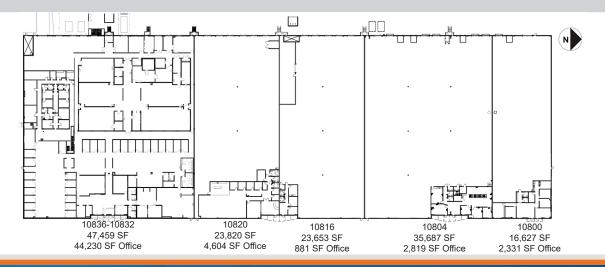
1 - 12' x 14' Drive-In Door

Parking: 2.5 cars per 1,000 SF

CAM: \$1.14 PSF *RE Taxes 55% Abatement thru 2025

Net Charges:RE Taxes:\$1.78 PSF*(2025 Estimates)Insurance:\$0.30 PSF

Total: \$3.22 PSF





College Blvd. & Interstate 35, Lenexa, Kansas



Building K - Office/Warehouse/Flex/Showroom

Address Range: 11102-11130 Strang Line Road

Building Size: 66,916 Square Feet

Column Spacing: 46' x 50'

Clear Height: 22′ 6″ - 25″

Floor Thickness: 6" Reinforced concrete

Sprinkler Type: E.S.F.R. (Early Suppression Fast Response)

HVAC: Warehouse typically Forced Air Gas overhead heaters designed at 50°F inside at 0°F outside

Lighting Type: T-8/LED

Electrical System: 1600 amps 480v/277a

Loading: 5- 9' x 10' Docks and 4 12' x 14' Drive-In Doors (7 block-outs for dock-doors)

Parking: 2.5 cars per 1,000 SF

CAM: \$2.08 PSF

Net Charges: Taxes: \$1.75 PSF (2025 Estimates) Insurance: \$0.39 PSF

Total: \$4.22 PSF

